Semantic speech networks linked to formal thought disorder in early psychosis

Caroline Nettekoven¹, Kelly Diederen², Oscar Giles³, Helen Duncan³, Julianna Olah², Toni Gibbs-Dean², Nigel Collier⁴, Petra E Vertes^{1,3}, Tom J Spencer², Sarah E Morgan^{5,1,3,*}, Philip McGuire^{2,*}

1. Department of Psychiatry, School of Clinical Medicine, University of Cambridge, UK 2. Department of Psychosis Studies, Institute of Psychiatry, Psychology and Neuroscience, King's College London, UK

- 3. The Alan Turing Institute, London, NW1 2DB, UK

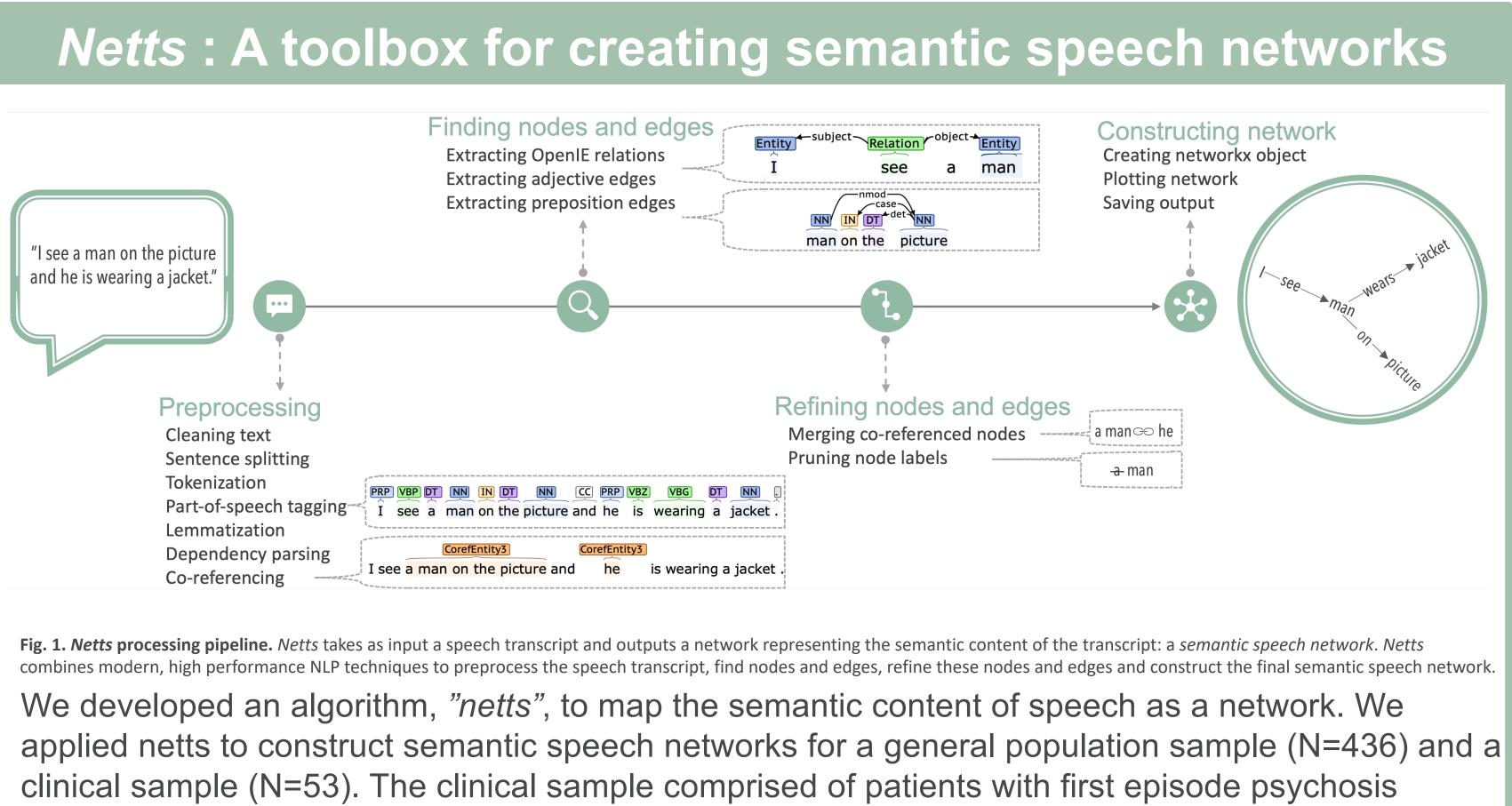
Background

Semantic content is altered in psychosis

Mapping a patient's speech as a network is useful to understand formal thought disorder in psychosis. However, established speech networks have not incorporated the semantic content of speech, which is altered in psychosis. Mapping semantic content of speech as a network could be powerful to capture abnormal speech in psychosis

Aim Can semantic speech networks capture abnormal speech in early psychosis?

Method



(FEP), people at clinical high risk of psychosis (CHR-P), and healthy controls.

The Netts algorithm is free and openly available. Scan the QR code above or go to https://alan-turing-institute.github.io/netts/

- 5. Department of Computer Science and Technology, University of Cambridge, UK
- * joint last authorship

Results

Example semantic speech network

Nodes in the network represent entities mentioned by the speaker ("I", "man"). Edges represent relations between nodes mentioned by the speaker ("see").

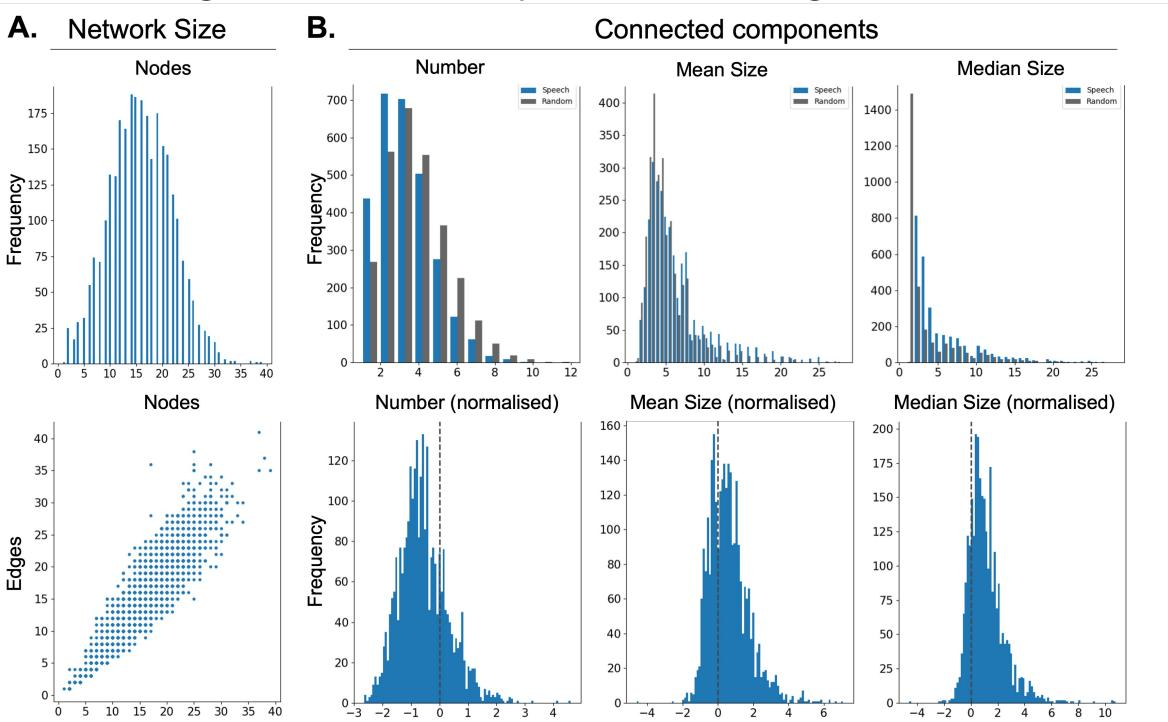
Fig. 2. Example Speech Network. Semantic speech networks map the semantic content of transcribed speech engendered by the grammatical structure. Nodes in the network represent entities mentioned by the speaker (e.g. I, man). Edges represent relations between nodes mentioned by the speaker (e.g. see). Bottom right picture shows the stimulus picture that the participant described. Below is the speech transcript:

'I see a man in the dark standing against a light post . It seems to be in the middle of I think because the lightbulb is working . On the picture there seems to be picture is verv , verv mvsterious , which I like about it , but for me I would like to understand more concept , context of the picture .

Speech networks are non-random

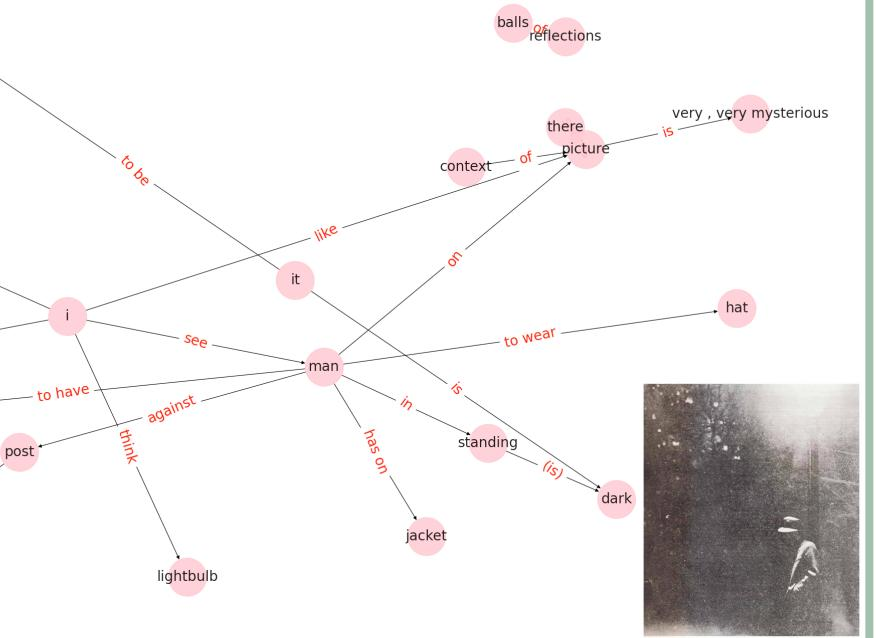
Semantic speech networks from the general population were more connected than size-matched randomised networks, with fewer and larger connected components, reflecting the non-random nature of speech. **A.** Network Size Connected components

Fig. 3. General Public Networks. Semantic speech networks differ in their properties from random networks. A. Histogram for number of nodes and scatter plot showing the relationship between number of nodes and number of edges of semantic speech networks from the general public. Each point in the scatter plot represents a subject. B Top row: number, mean size and median size of the connected components in the speech graphs (blue bars) and a randomly chosen subset of the size-matched random graphs (grey bars). Bottom row: normalised number, mean size and median size of the connected components in speech graphs.





4. Theoretical and Applied Linguistics, Faculty of Modern and Medieval Languages, University of Cambridge, UK



Speech networks differ between patients and controls

FEP networks were more fragmented than controls; showing more connected components. CHR-P networks showed fragmentation values in-between.

Fig. 4. A) Number of connected components, B) mean connected component size and **C)** median connected component size showed differences between the FEP patient (FEP), clinical high risk (CHR-P) and healthy control groups (CON). Network measures shown are normalised to random networks. Each point represents one subject. Values were obtained by averaging across network measures from the eight picture descriptions. *indicates significant pvalues at p < 0.05. **indicates significant p-values at p < 0.01 D) Typical healthy control network. **E)** Typical first episode psychosis patient network

A clustering analysis suggested that semantic speech networks captured novel signal not already described by Coherence Mean Sentence Length existing NLP measures. Network features were also related to negative symptom scores and scores on the Thought and Language Index, although these relationships did not survive correcting for multiple comparisons.

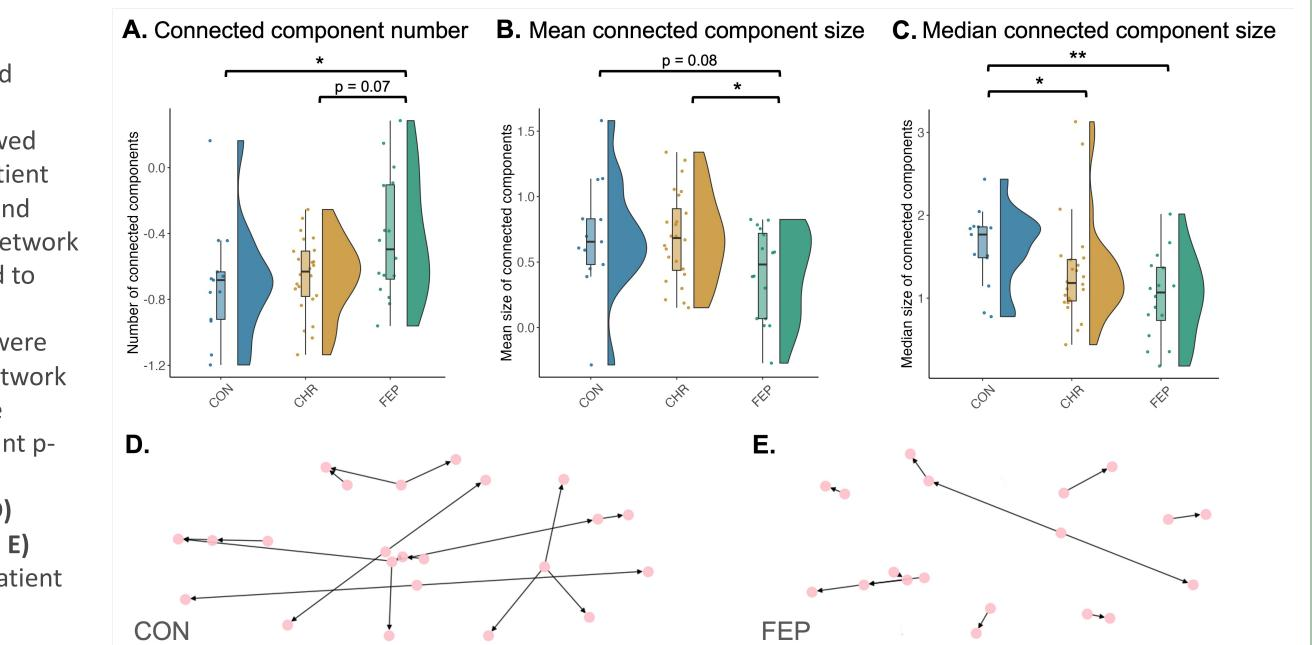
Semantic speech networks capture abnormal speech in psychosis. They could enable deeper phenotyping of formal thought disorder in psychosis.

UNIVERSITYOF CAMBRIDGE



*Q*carobellum

caroline.nettekoven@ndcn.ox.ac.uk



Speech networks capture novel signal

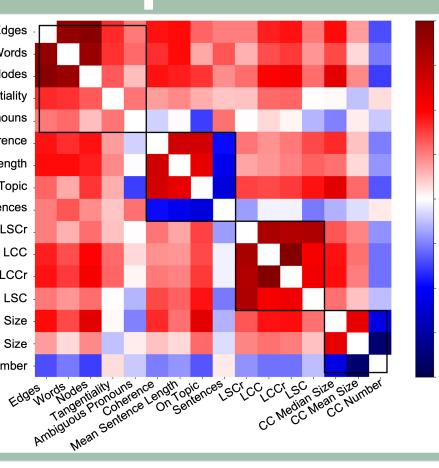


Fig. 5. Semantic speech network measures captured signal complementary to other NLP measures. Heatmap of Pearson's correlations between semantic speech network measures and NLP measures. Black lines mark

- communities detected by the Louvain method. Measures: novel netts measures (CC Number, CC Mean Size, CC Median Size), basi
- transcript measures, and established NLP measures (Tangentiality, Ambiguous
- Pronouns, Coherence, On-Topic Score and syntactic network measures proposed by Mota et al. 2017: LSC, LCC, LSCr, LCCr).

Conclusion





